



LMR,VHF, UHF, P25 & ISM Product Catalog 2023



Since 1982 Comtelco antennas have established a long history of success, a solid reputation, and dedication to their customers by providing high-quality antenna solutions for commercial wireless applications. For over 40 years the Comtelco Brand has continued to evolve offering reliability, high-performance antennas, and value to our customers, driven by the desire to become the *Easiest to do Business* with. These values are embodied in its parent company, Mobile Mark Inc.

As an Industry leader and Innovator of high-performance antennas, Mobile Mark, Inc. provides *Complete Antenna Solutions* by offering tailored technical solutions to the wireless industry and wireless companies across the globe. From humble beginnings that started over 35 years ago with the early Cellular trials, we have grown to become wireless *Knowledge Experts*. Our success and growth over the decades are due in part to the fact we continuously change and improve, just as the industry continues to evolve.

To this end, we persist in investing in product development, expanding our engineering capabilities to take a project from the initial concept stage through final production, and creating a standard of *Engineering Excellence* second to none. However, we know that being wireless experts and offering tailored engineering solutions is not enough if you can't transform ideas into tangible products at a rapid pace. That is why we've developed an in-house rapid prototyping process that allows us to take our designs from concept to installation in extremely short periods, while always verifying the performance of the antenna.

This **Production Flexibility** includes a variety of critical network analyzers and an anechoic chamber enabling us to conduct measurements up to 13GHz and ensuring that the antenna design meets our stringent requirement standards while exceeding your expectations.

Our success over the decades has enabled us to move into larger facilities in both the US and the UK, expanding plant capacity to meet OEM and market volume requirements, while keeping true to a core value of Design, Quality, and Manufacturing locally, "Made-in-the-USA" and in the UK for our European and African partners. With onsite injection molding, a modeling shop that includes a CNC machine, operated by a skilled team working together to produce a superior product antenna designed to seamlessly blend in with today's environmental ecstatic, yet products that meet the required technical specifications and exceed our customer's expectations.

We are proud of our successful history of offering exceptional antenna product solutions, legendary customer service, and core business values. We'd like to thank our long-time customers for their loyalty, and the strong partnership that exists. Mobile Mark is committed to Moving Wireless Forward®.



XL Series (BS) Base Station Antennas
Dual Band BS Base Station Antennas
BSL Heavy Duty Base Station Antennas & Mounting Kits 4
BSLL Super Duty Base Station Antennas & Mounting Kits 5
Folded Dipole Antennas & Couplers
Marine Antennas & Mounts 6
Panel Antennas & Mounts
Standard & Heavy Duty Yagi Antennas 9
Fully Welded & Enclosed Feed Yagis
Accessories for Yagi Antennas
Low Band Spring Loaded Antennas
VHF, UHF, 800 MHz Base Loaded Antennas
Quarterwave Antennas, 54-970 MHz
Mobile Gain Antennas, 430-970 MHz
Mobile Gain Antennas, 735-1000 MHz & 2.4 GHz 14
Multi Band Mobile Antennas
VHF/UHF Diplexer &VHF.UHF/800 Triplexer
Low Profile Antennas
Ceiling Mount Antennas
Couplers, Stackers & Specialty Antennas
Permanent Body Mounts for Mobile Antennas 19
Magnetic & Trunk Mounts
Specialty Mounts & Brackets
Accessories

Easy To Do Business With Manufacturing & Global Distribution Locations.





As a result of our commitment to moving wireless forward and we are proud to offer an expanded antenna product selection giving wider solutions for nearly every application. We have developed some new methods, using modular power dividers and special mounting options to provide simple, easy to install ways to send signals in multiple directions.

ED & EDX FOLDED DIPOLES | The ED450, ED220 and ED150 are selfcontained units with integrated masts and internal wiring. The EDX450, EDX220 and EDX150 are bolt-on elements that are designed for simple installation on a user supplied mast.

Y66 SERIES FULLY WELDED YAGIS | The Y66 Series yagis feature 3/8" solid elements and an entirely enclosed feed system.

NO TUNE, WIDE BAND MOBILE ANTENNAS | A15WB698A 698-2700MHz

NO TUNE, TRI - BAND ANTENNAS | A55136TB, TBS 136-174MHz, 380-490MHz, 698-870MHz

NO TUNE, LOW BAND, WIDE BAND | The A18HDWB series antennas provide wider bandwidth operation with no tuning or cutting across the specified frequency range.

BSJ727 | The BSJ727 is a 3dBd outdoor omni-directional base station antenna covering 698MHz- 2700MHz. The radome is polyester coated fiberglass and various mount arrangements are available.

BCM727 | This antenna is a ceiling mount omni-directional antenna covering 698MHz-2700MHz. Specifications for these antennas can be found on our web site.

Y442458HDSM | This antenna is a log periodic Yagi antenna that covers all bands between 1.6GHz and 6.0GHz. It provides 8dBi gain in an enclosed radome with a swivel mount. It is an outstanding choice as a directional outdoor antenna.

Y42400WB & Y42700WB | These wide band Yagi antennas are fully welded and epoxy powder coated. They have an enclosed feed for outstanding environmental stability. They feature a log periodic design. The Y42400WB covers from 400MHz to 800MHz. The Y42700WB covers from 600MHz to 6000MHz. The Y42700WB-2X antenna consists of two of the Y42700WB on a single mounting platform for convenient 2xMIMO coverage.

2Y6623CC | Bi-directional antenna system featuring 2-Y6623 Yagi antennas with a CC220 power divider with optional mounting hardware.

BCM24MIMO | These antennas provide 3dBd/5dBi gain in a multiple in multiple out configuration. Designed for indoor or outdoor service. They have a power handling capacity of 150 watts. The BCM24MIMO provides excellent performance over a wide frequency spectrum.





A Family Brand of Mobile Mark

A STEP ABOVE - COMPARE OUR FULL ELEMENT CONSTRUCTION

BASE STATION ANTENNAS

Made Locally - Comtelco and Mobile Mark branded base station antennas are manufactured in either our Illinois or Hednesford facility.

State-of-Art and Excellent Value - Our antennas are manufactured using proven design techniques and specialized materials that provide economical and reliable long-term operation. Our flexible production is constantly being reviewed and improved, ensuring the very best possible product is always being shipped to our customers.

Redefining Long-term - All these products have been designed and manufactured for long-term reliability.

Options for Specific Applications - Omnidirectional base station antennas are primarily center fed dipoles, available in various configurations. We also offer both standard bandwidth and wide bandwidth antennas at certain frequencies.

What's On the Inside - Base Station construction features high quality copper alloy elements soldered and/or welded for electrical mechanical integrity.

Not Just a Pretty Face - The element structure is encased in a UV inhibited fiberglass Radom assuring long life and excellent resistance to harsh environments.

Designs With the Right Stuff - We offer designs that allow for tough, high power handling capability while minimizing intermodulation. Construction of this type is not usually used in lower cost base station antennas.

The Details Make the Difference - A complete drain system provides the necessary means of dissipating any moisture buildup from condensation caused by temperature fluctuations.

Setting the Bar - Our 1.5" diameter heavy-duty BSL series base station antennas are robust antennas, built to stand up to the most demanding applications. They set a new standard for reasonably priced, heavy-duty base station antennas.

What You Need and More - A complete lineup of mounting accessories is available to support the Comtelco brand base station antenna product line.

Galvanized Steel - Tower support arms provide rugged mounting for antennas that must stand off tower legs.

We're Easy To Do Business With, but Our Assemblies are Easier - Stainless steel mount kits, V-bolt brackets and powder-coated aluminum block assemblies allow ease of mounting and resistance to corrosion.



XL SERIES BASE STATION ANTENNAS

VHF Unity Gain, 96"

Custom order center frequencies

BS100U-XX	75-140MHz
VHF Unity Gair	ո, 64"
BS150U-A	144-150MHz
BS150U-B	150-156MHz
BS150U-BC	153-159MHz
BS150U-C	156-162MHz
BS150U-D	162-168MHz
BS150U-E	168-174MHz
BS220U-A	200-210MHz
BS220U-B	210-220MHz
BS220U-C	215-225MHz
VHF 3dBd Gair	1, 98"

var anda dali	1, 98
BS150XL3-A	144-150MHz
BS150XL3-B	150-156MHz
BS150XL3-BC	153-159MHz
BS150XL3-C	156-162MHz
BS150XL3-D	162-168MHz
BS150XL3-E	168-174MHz
BS220XL3-A	200-210MHz
BS220XL3-B	210-220MHz
BS220XL3-C	215-225MHz
375MHz 3dRd	Gain 36"

375MHz 3dBd Gain, 36"

BS380XL3-A 375-400MHz

UHF Unity Gain, 32"

BS450U-A	406-430MHz
BS450U-B	430-450MHz
BS450U-BC	445-465MHz
BS450U-C	450-470MHz
BS450U-CD	460-480MHz
BS450U-D	470-490MHz
BS450U-DE	480-500MHz
BS450U-E	490-512MHz

UHF Wide Band

BS450U-WB Unity Gain 450-512MHz 32" BS450XL3-WB 3dB Gain 450-512MHz 67"

IIHE 3dBd Gain 36"

OTH Jul	Ju uan	1, 50		
BS450XL3	3-A	406-430MI	Hz	
BS450XL3	3-B	430-450MI	Hz	
BS450XL3	B-BC	445-465MI	Hz	
BS450XL3	3-C	450-470MH	Ηz	
BS450XL3	3-CD	460-480MI	Hz	
BS460XL3	3	460-533MH	Hz	
BS450XL3	3-D	470-490MH	Ηz	
BS450XL3	B-DE	480-500MI	Hz	
BS450XL3	3-E	490-512MH	lz	

UHF 4.5dBd Gain, 67"

BS450XL4.5-A	406-430MHz
BS450XL4.5-B	430-450MHz
BS450XL4.5-BC	445-465MHz
BS450XL4.5-C	450-480MHz
BS450XL4.5-D	470-490MHz
BS450XL4.5-DE	480-500MHz
BS450XL4.5-E	490-512MHz
THE OID LOS	- 00//

UHF 6dBd Gain, 98

BS450XL6-A	406-440MHz
BS450XL6-B	440-460MHz
BS450XL6-C	450-470MHz
BS450XL6-D	460-480MHz
BS450XL6-E	480-512MHz

500/600MHz 3dBd Gain, 21"

BS530XL3	530-578MHz
BS578XL3	578-650MHz
BS650XL3	650-698MHz
BS698XL3	698-870MHz

700MHz 5dBd Gain, 62"

BS725XL5	690-746MHz
BS750XL5	746-796MHz

700/800MHz Unity Gain Wide Band, 20"

BS750UWB	746-896MHz
BS800UWB	806-960MHz
BSM800UWB	806-960MHz

All lengths of base station antennas are maximum. See Data Sheets on Web for exact lengths.

698-2700MHz 3dBd Full Spectrum

BS896UWBT	806-960 MHz
BSM698FS3BKT	698-2700MHz
800MHz 3dBd	Wide Band Gain, 38"
BS800XL3WB	806-960MHz
BSM800XL3WB	806-960MHz
900MHz 3dBd	Gain, 36"
BS915XL3	900-930MHz

800/900MHz 5dBd Gain, 50"

BS800XL5-A	806-866MHz
BS800XL5-C	825-896MHz
BS800XL5-E	890-970MHz
BS915XL5	900-930MHz

800/900MHz 6.5dBd Gain, 62"

BS800XL7-A	806-866MHz	
BS800XL7-C	825-896MHz	
BS800XL7-E	890-970MHz	
BS915XL7	900-930MHz	



1GHZ through 6GHz

BS1350XL5-WB	1200-1550MHz, 6.5dBi, 40"	
BS1710XL3	1710-1850MHz, 5dBi, 18"	
BS1710XL6	1710-1850MHz, 7.5dBi, 24"	
BS1850XL3	1850-1990MHz, 5dBi, 18"	
BS1850XL6	1850-1990MHz, 7.5dBi, 24"	
BS2400XL3	2400-2500MHz, 5dBi, 18"	
BS2400XL6	2400-2500MHz, 7.5dBi, 24"	
BS2400XL12	2400-2500MHz, 14dBi, 60"	
BS3500XL6	3300-3600MHz, 8dBi, 24"	
BS5800XL10	5.72-5.92GHz, 12dBi, 30"	

Dual Band VHF / UHF Unity Gain Custom order center frequencies

BSDB31U9	315-325 / 900-930MHz, 38"
BSDB31U	140-174 / 440-512MHz, 67"

Tri Mode 800 / 1900 Cell / PCS 3dB, 17"

BSDB18U8	825-896 / 1850-1990MHz
BSDB18U9	921-960 / 1805-1880MHz
BSMNT1	Single XL Mount Bracket
BSMNT2	Dual XL Mount Bracket



BS150U

BSDB18U8

A Family Brand of Mobile Mark

BSL SERIES HEAVY DUTY BASE STATION ANTENNAS

HF Unity Gain, 144"

Custom order center frequencies

BSL50U-XX 45-75MHz (Not UPS Shippable)

VHF Unity Gain, 96"

Custom order center frequencies

	· ·
BSL100U-XX	75-140MHz
VHF Unity Gair	ո, 64"
BSL150U-A	144-150MHz
BSL150U-B	150-156MHz
BSL150U-C	156-162MHz
BSL150U-D	162-168MHz
BSL150U-E	168-174MHz

200-210MHz

210-220MHz

215-225MHz

VHF 3dBd Gain, 98"

BSL220U-A

BSL220U-B

BSL220U-C

BSL150XL3-A	144-150MHz	
BSL150XL3-B	150-156MHz	
BSL150XL3-C	156-162MHz	
BSL150XL3-D	162-168MHz	
BSL150XL3-E	168-174MHz	
BSL220XL3-A	A 200-210MHz	
BSL220XL3-E	3 210-220MHz	
BSL220XL3-0	C 215-225MHz	
	0 ' 00"	

UHF Unity Gain, 32"

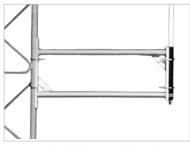
BSL450U-A	406-430MHz
BSL450U-B	430-450MHz
BSL450U-BC	445-465MHz
BSL450U-C	450-470MHz
BSL450U-CD	460-480MHz
BSL450U-D	470-490MHz
BSL450U-DE	480-500MHz
BSL450U-E	490-512MHz

UHF 4.5dBd Gain, 67"

BSL450XL4.5-A	406-430MHz
BSL450XL4.5-B	430-450MHz
BSL450XL4.5-C	450-480MHz
BSL450XL4.5-D	470-490MHz
BSL450XL4.5-E	490-512MHz

UHF 6dBd Gain, 98"

BSL450XL6-A	406-440MHz
BSL450XL6-B	440-460MHz
BSL450XL6-C	450-470MHz
BSL450XL6-D	460-480MHz
RSI 450XI 6-F	480-512MHz



BSSMNT10 Single Side Mount with U Bolts

800/900MHz Wide Band Unity Gain, 20"

RSI 800IIWB	806-960MH

800/900MHz Wide Band 3dBd Gain, 38"

BSL800XL3WB	806-960MHz

900MHz 3dBd Gain, 36"

BSL915XL3 900-930MHz

800/900MHz 5dBd Gain, 50"

BSL800XL5-A	806-866MHz
BSL800XL5-C	825-896MHz
BSL800XL5-E	890-970MHz
BSI 915XI 5	900-930MHz
DOLUIDALO	300-330WIIIZ

800/900MHz 6.5dBd Gain, 62"

BSL800XL7-A	806-866MHz	
BSL800XL7-C	825-896MHz	
BSL800XL7-E	890-970MHz	
BSL915XL7	900-930MHz	

Dual Band VHF / UHF Unity Gain

Custom order center frequencies

BSLDB31U	140-174 / 440-512MHz 67"
BSLDB31U9	315-325 / 900-930MHz 38"

All lengths of base station antennas are maximum. See Data Sheets on Web for exact lengths.

1GHZ through 6GHz

BSL1350XL5	1200-1550MHz, 6.5dBi, 40"
BSL1710XL3	1710-1850MHz, 5dBi, 18"
BSL1710XL6	1710-1850MHz, 7.5dBi, 24"
BSL1850XL3	1850-1990MHz, 5dBi, 18"
BSL1850XL6	1850-1990MHz, 7.5dBi, 24"
BSL2400XL3	2400-2500MHz, 5dBi, 18"
BSL2400XL6	2400-2500MHz, 7.5dBi, 24"
BSL2400XL12	2400-2500MHz, 14dBi, 60"

800 / 1900 Cell / PCS 3dB, 16"

BSLDB18U8	825-896 / 1850-1990MHz
BSLDB18U9	921-960 / 1805-1880MHz

- Large diameter fiberglass base station antenna
- 11/2" diameter tube, 2" diameter mounting sleeve
- Fits 2 3/8" mast
- All XL series antennas available in BSL version
- Use BSLMNT2 mount for easy assembly







BSL

Base Station Mounting Kits

BST	Low Cost Mount with V Bolts
BSMNT1	Single XL Mount Bracket
BSMNT2	Dual XL Mount Bracket
BSLMNT2	Dual BSL & BSLL Mount Bracket
BSLLUMNT1-2	BSL & BSLL Universal Mount Bracket with 2 Bolts
BSLLUMNT2-4	Dual BSL & BSLL Universal
	Mount Bracket with 4 Bolts
BSSMNT10-2	Single Side Mount With 2 U Bolts
BSSMNT10-4	Single Side Mount With 4 U Bolts

BSLL SERIES SUPER DUTY BASE STATION ANTENNAS

HF Unity Gain,	up to 168"
BSLL50U-XX	45-75MHz
(Not UPS Shippa	ble)
VHF Unity Gai	n, 96"
BSLL100U-XX	75-140MHz
VHF Unity Gai	n, 64"
BSLL150U-A	144-150MHz
BSLL150U-B	150-156MHz
BSLL150U-C	156-162MHz
BSLL150U-D	162-168MHz
BSLL150U-E	168-174MHz
BSLL220U-A	200-210MHz
BSLL220U-B	210-220MHz
BSLL220U-C	215-225MHz
VHF 3dBd Gair	ո, 98"
BSLL150XL3-A	144-150MHz
BSLL150XL3-B	150-156MHz
BSLL150XL3-C	156-162MHz
BSLL150XL3-D	162-168MHz
BSLL150XL3-E	168-174MHz
BSLL220XL3-A	200-210MHz
BSLL220XL3-B	210-220MHz
BSLL220XL3-C	215-225MHz
UHF Unity Gai	n, 32"
BSLL450U-A	406-430MHz
BSLL450U-B	430-450MHz
BSLL450U-BC	445-465MHz
BSLL450U-C	450-470MHz
BSLL450U-CD	460-480MHz
BSLL450U-D	470-490MHz
BSLL450U-DE	480-500MHz
BSLL450U-E	490-512MHz
UHF 4.5dBd Ga	ain, 67"
BSLL450XL4.5-A	406-430MHz
BSLL450XL4.5-B	430-450MHz
BSLL450XL4.5-C	450-480MHz
BSLL450XL4.5-D	470-490MHz
BSLL450XL4.5 E	490-512MHz
THE CARA Call	- 00//

800/900MHz Wide Band 3dBd	Gain
(806-960MHz), 38"	

BSLL800XL3WB	806-960MHz
900MHz 3dBd	Gain, 36"

BSLL915XL3	900-	930MH	Z
800/900MHz	5dBd	Gain,	50"

BSLL800XL5-A	806-866MHz
BSLL800XL5-C	825-896MHz
BSLL800XL5-E	890-970MHz
BSLL915XL5	900-930MHz

800/900MHz 6.5dBd Gain, 62"

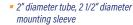
BSLL800XL7-A	806-866MHz
BSLL800XL7-C	825-896MHz
BSLL800XL7-E	890-970MHz
BSLL915XL7	900-930MHz

All lengths of base station antennas are maximum. See Data Sheets on Web for exact lengths.

BSLL Mounting Kits

20220	
BSLLUMNT1-2	BSL & BSLL Universal Mount Bracket with 2 Bolts
BSLLUMNT2-4	Dual BSL & BSLL Universal Mount Bracket set with 4 Bolts
BSLLUMNT1-4	BSL & BSLL Rotatable Mount Bracket with 4 Bolts
BSLLUMNT2-8	Dual BSL & BSLL Mount Bracket set with 8 Bolts

 Very large diameter fiberglass base station antenna



- Allows for very robust construction especially important in low band operation
- Most XL series antennas are also available in BSLL version
- Use BSLLUMNT 2-4 or BSLMNT2 Mount for easy assembly



BSLLUMNT1-2

BSLL

FOLDED DIPOLE ANTENNAS

Folded Dipole antennas are chosen for many applications because of their inherent flexibility. They can be used either as omni-directional or as directional antennas. They generally provide wider bandwidths than other forms of dipole antennas.

Folded Dipole Element 2.5dBd Gain, 1-Element, N-Male

(Includes 1-Element and mounting hardware)

EDX150	150-174MHz
EDX220	220-225MHz
EDX450	406-512MHz
EDX470WB	470-698MHz

For Double Element EDX you will need:

TOT DOUBLE LIC	mont Lbx you will need.	
CC150-2	150-250MHz	
CC220-2	200-550MHz	
CC450-2	400-512MHz	
BKT1 Mount fo	r CC Series Power Divider	

Folded Dipole 2.5dBd Gain, 1-Radiating Element, N-Male

(Includes 1 Elements and Mast)

•	,	
ED150-1	150-174MHz	
ED450-1	406-512MHz	
ED450-2	406-512MHz, two elements	





UHF 6dBd Gain, 98"

BSLL450XL6-A 406-440MHz

BSLL450XL6-B 440-460MHz

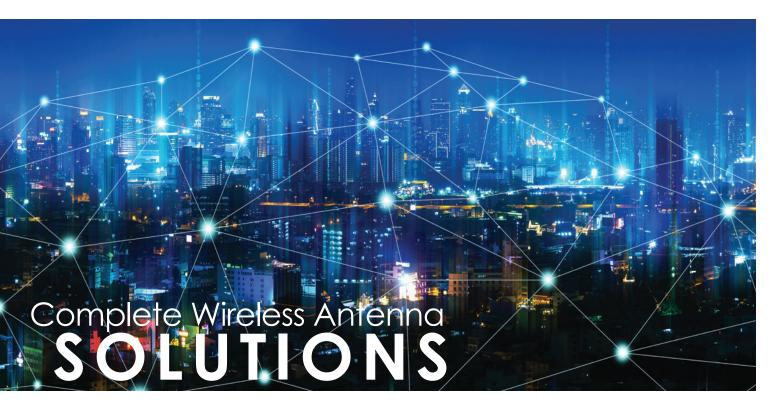
(806-960MHz), 20"

BSLL450XL6-C 450-470MHz BSLL450XL6-D 460-480MHz BSLL450XL6-E 480-512MHz

BSLL800UWB 806-960MHz

800/900MHz Wide Band Unity Gain

A Family Brand of Mobile Mark





MARINE ANTENNAS

Marine Antennas, 250 watt

MS150U-XXX 144-225MHz Unity Gain 64"
MS450U-XXX 406-512MHz 3dBd Gain 32"
MS450XL3-XXX 406-512MHz 3dBd Gain 36"
MS800XL3WB 806-930MHz 3dBd Gain 38"

XXX Refers to center required, Specify connector at time of order

2.4GHZ XL Series Marine Antennas, 100 watt

MS2400XL3 2400-2500MHz 5dBi Gain 18" MS2400XL6 2400-2500MHz 8dBi Gain 24"

800 / 1800MHz Cell / PCS 3dB

MSDB18U8 825-896 1850-1990MHz 24"

Marine Antennas, 100 watt

MS800SA 806-866MHz 3dBd Gain 27" MS800SC 825-896MHz 3dBd Gain 27" MS800SE 894-944MHz 3dBd Gain 27"

MOUNTS

Marine Mounts

M1034A Lexan M1034B Stainless Steel



BSM800U









PANEL ANTENNAS

Mounting Styles







Panel antennas have become popular as alternatives to higher gain directional antennas such as yagis. They focus a signal to a particular area and can be designed to allow for maximum adjustment in a relatively attractive package.

Design techniques for manufacturing these antennas vary considerably. Excellent performance is obtained by using printed circuit board technology and in some instances, stamped and formed patch elements.

Most of our panels are designed for outdoor use. Indoor applications require a less robust design without regard for common corrosion, moisture and ultraviolet damage. Our standard panels feature epoxy powder-coated aluminum mounting plates. The ability to completely adjust for any angle of radiation usually depends on the mount system used.

Gain is generally dependent on the element configuration of the panel. Number of elements will impact both the gain and the pattern that results when using a given antenna.

As with all Comtelco brand antennas, radiation specifications are available upon request or as a PDF file at www.mobilemark.com.

Our lineup of panel antenna is constantly being expanded.

All B26 Series Panels are 34" Deep and are supplied with a 12" Teflon® Pigtail.

900 MHz, 8 ½" x 8 ½" Panel, 7.5dBi

B2697 900-930MHz Slip mount B2697SM 900-930MHz Swivel mount

HoriZontal Beamwidth 65 Deg Vertical Beamwidth 65 Deg

2.4GHz. 8 1/2" x 8 1/2" Panel, 14dBi

B262414V 2.4-2.5GHz V bolts & V blocks
B262414HDSM 2.4-2.5GHz Heavy duty
Swivel mount

HoriZontal Beamwidth 35 Deg Vertical Beamwidth 35 Deg

2.4GHz, 12 ½" x 12 ½" Panel, 17.5dBi

B262418V 2.4-2.5GHz V bolts & V blocks
B262418HDSM 2.4-2.5GHz Heavy duty
Swivel mount

HoriZontal Beamwidth 25 Deg Vertical Beamwidth 25 Deg If a given configuration is not shown please don't hesitate to contact us to see if we can come up with a solution for your requirement.

All B36 Series Panels are 1½" Deep and are supplied with a Direct Female "N" Termination.

2.4GHz, 4 ½" x 4 ½" Panel, 7.5dBi

B36247 2.4-2.5GHz Slip mount
B36247V 2.4-2.5GHz V bolts & V blocks
B36247HDSM 2.4-2.5GHz Heavy duty
Swivel mount

HoriZontal Beamwidth 50 Deg Vertical Beamwidth 65 Deg

2.4GHz, 12 1/2" x 12 1/2" Panel, 18dBi

B362418 2.4-2.5GHz Slip mount
B362418V 2.4-2.5GHz V bolts & V blocks
B362418HDSM 2.4-2.5GHz Heavy duty
Swivel mount

HoriZontal Beamwidth 25 Deg Vertical Beamwidth 25 Deg

Dual Band Panel, 8 $\frac{1}{2}$ " x 8 $\frac{1}{2}$ " 1 $\frac{3}{4}$ " deep, 12" Teflon® Pigtail, 7.5dBi

B37621HDSM 698-930/1710-2100MHz Heavy duty Swivel mount





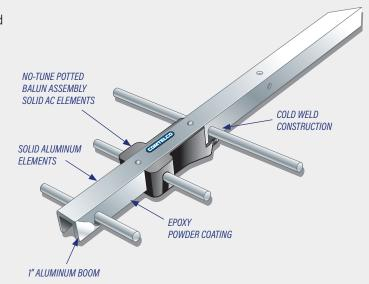
A Family Brand of Mobile Mark

PREMIUM COLD WELD YAGI ANTENNAS FOR SUPERIOR PERFORMANCE AND VALUE

Our Yagi antennas are used by customers all over the world. They are used in the oil industry for off shore drilling rigs and in locations where resistance to severe environments is a great cause of concern. They are used by telecom carriers that demand total reliability. Since 1978 Comtelco (now a Mobile Mark brand) has shipped over 100,000 yagis worldwide.

By using a construction technique called cold weld, we can produce antennas that are every bit as rugged as a standard welded yagi, but at a significant cost advantage. Using specially designed hydraulic machinery, we are able to press tight tolerance solid elements into precision-machined booms. These elements are pressed in with over 1,000 lbs. of hydraulic pressure insuring a permanent bond. After assembly, an epoxy powder coat is applied. This seals the antenna, providing total environmental protection.

Our basic yagi design is common to both our standard duty and heavy-duty versions. The standard duty "22 series" yagis are built using 1/2" U channel booms with 1/4" solid elements. The heavy-duty "33 series" yagis use 1" U channel booms with 3/8" solid elements. Both series have a no-tune balun assembly and epoxy powder-coated finish.



- Stainless steel mounting hardware
- 300 watt power rating
- 125 MPH wind survival rating



ANTENNAS, MOUNTS

YDM1 Double Mount Kit 1 Block YDM2 Double Mount Kit 2 Blocks YSTB33 Yagi Swivel Tilt Bracket Optional VB01





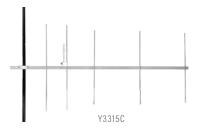
HEAVY DUTY YAGI ANTENNAS 144/225MHz

Letter before dash: C = S0239, A = Type N.

VHF 5 element, 9dBd

Y3315C-A	144-148MHz	
Y3315C-B	150-156MHz	
Y3315C-C	156-162MHz	
Y3315C-D	162-168MHz	
Y3315C-E	168-174MHz	

Light assembly required. These antennas have an anodized finish. UHF connector standard.



VHF 3 element, 6dBd, welded

	•
Y3313C-A	144-148MHz
Y3313C-B	150-156MHz
Y3313C-C	156-162MHz
Y3313C-D	162-168MHz
Y3313C-E	168-174MHz
Y3323C-B	210-225MHz

VHF 5 element, 9dBd, welded

Y3325C-B 210-225MHz	
---------------------	--

Welded series yagis are shipped assembled and are polyester coated.

- 1" aluminum boom with 3/8" solid elements
- Elastomeric thermoplastic sealed balun connections
- Cold weld construction, Epoxy powder coated surfaces
- No-Tune Direct balun N female connection
- Stainless steel mounting hardware fits 2 3/8" mast
- 300 watt power rating, 125 MPH wind survival rating



HEAVY DUTY YAGI ANTENNAS UHF, 800/900 MHz

UHF 3 element, 7dBd

Y3343D-A	406-430MHz
Y3343D-B	430-450MHz
Y3343D-C	450-470MHz
Y3343D-D	470-490MHz
Y3343D-E	490-512MHz
UHF 5 elemen	t, 9dBd
Y3335D-D	370-390MHz
Y3345D-A	406-430MHz
Y3345D-B	430-450MHz
Y3345D-C	450-470MHz
Y3345D-D	470-490MHz
Y3345D-E	490-512MHz
UHF 7 elemen	t, 10dBd
Y3347D-A	406-430MHz
Y3347D-B	430-450MHz
Y3347D-C	450-470MHz
Y3347D-D	470-490MHz
Y3347D-E	490-512MHz

US Office: Tel: 800.648.2800 or 847.671.6690

UHF Stacked, 13dBd, Kit

Includes 2-Y3347 & CC450 Coupler / Stacker

2Y3347CC-A	406-430MHz
2Y3347CC-B	430-450MHz
2Y3347CC-C	450-470MHz
2Y3347CC-D	470-490MHz
2Y3347CC-E	490-512MHz
UHF 12 elemen	t, 12dBd
V22/12D /	406 420MUz

Y33412D-A	406-430MHz	
Y33412D-B	430-450MHz	
Y33412D-C	450-470MHz	
Y33412D-D	470-490MHz	
Y33412D-E	490-512MHz	

"N" female termination standard, TNC & PIGTAIL versions available on UHF and 800MHz heavy duty yagis.

700/900MHz 3 element, 6dBd

698-960MHz Y3373-WB 800/900MHz 5 element, 9dBd Y3385D-06 806-896MHz

Y3385D-66 866-960MHz



800/900MHz 7 element, 10dbd

Y3387D-06

Y3387D-66	866-960MHz	
Y3387D-915	900-930MHz	
800/900MHz	z 10 element, 12dBd	
Y33810D-06	806-866MHz	
Y33810D-25	825-896MHz	
Y33810D-96	896-960MHz	
Y33810D-915	900-930MHz	

806-896MHz

900MHz 15 element, 13dBd

Y33915D-915 900-930MHz

800/900MHz Stacked, 15dBd, Kit

Includes 2-Y33810 & CC850 Coupler / Stacker

		•
2Y33810CC-06	806-866MHz	
2Y33810CC-25	825-896MHz	
2Y33810CC-96	896-960MHz	
2V33810CC-915	900-930MHz	

"N" female termination standard, TNC & PIGTAIL versions available on UHF and 800MHz heavy duty yagis.



A Family Brand of Mobile Mark





FULLY WELDED AND ENCLOSED FEED YAGI ANTENNAS

Fully Welded Yagi with Enclosed End Feed

Y6623D	200-225MHz, 7dBd
Y6625D	200-225MHz, 8.6dBd
Y6633D	322-339MHz, 7dBd
Y6636D-370	370-400MHz, 7dBd
Y6646D-A	400-460MHz, 9.5dBd
Y6646D-B	425-485MHz, 9.5dBd
Y6687D698	698-870MHz, 10dBd
Y6687D745	745-896MHz, 10dBd
Y6687D890	890-960MHz, 10dBd
Y6687D915	900-930MHz, 10dBd

Wideband Log Periodic Antennas

Y42400WB	400-800MHz Pigtail "N" Enclosed Feed
Y42700WB	600-6000 MHz Pigtail "N" Enclosed Feed
Y42700WB-2X	Two Y42700WB for 2xMIMO, 600-6000MHz

Yagi Antenna Accessories

_		
VB01	V-Bolt & Block Assembly	
YDM1	Double Mount Kit 1 Block	
YDM2	Double Mount Kit 2 Blocks	
YSTB22	Yagi Swivel Tilt Bracket Optional VB01	
YSTB33	Yagi Swivel Tilt Bracket Optional VB01	
BKT1	Mast Mount for CC Series Power Divider	
BKT2	Mast Mount for 66 Series Yagi and EDX	



- Elastomeric thermoplastic sealed balun connections
- Cold weld construction, Epoxy powder coated surfaces
- No-Tune Direct balun N female connection
- Stainless steel mounting hardware fits 2 3/8" mast
- 300 watt power rating,
 125MPH wind survival rating















COMTELCO – THE LEADER IN SPRING LOADED ANTENNAS

Comtelco introduced the first spring loaded-contact in a mobile antenna and continues to develop and improve this technology.

Comtelco antennas use a rugged .125" diameter stainless 17-7 steel tapered whip in our standard base loaded antennas. Many of our competitors use only a .100" diameter whip. The difference can be seen in the bending over that a lighter duty whip exhibits when mounted on a moving vehicle.

Our antennas have an enclosed silver-plated phasing coil and feature a .125" diameter stainless whip below the coil. This gives us a more robust whip than units with only a .100" diameter whip.

Our High-Q loading coils are wound and 100% tested before and after assembly to insure proper operation. Our coils are larger diameter allowing Low Band coils to be built in the same low profile base as our VHF and UHF models. We have provided more frequency splits in our shunt fed base loads. This allows better frequency matching throughout the bandwidth.

Most of our black whips are epoxy powder coated so there is no chipping or flaking, a problem that is encountered with chrome.



LOW BAND BASE LOADS

Low Band Unity Gain, Shunt Fed, DC Grounded, Brite finish

A1801AH-27	26-31MHz
A1801AH-30	30-35MHz
A1801AH-34	32-37MHz
A1801AH-37	36-40MHz
A1801AH-39	39-45MHz
A1801AH-45	45-54MHz
A1801AH-47	47-54MHz

To order shock spring version add "S" suffix to the base part number. EXAMPLE: A1801AHS-27

Low Band Unity Gain, Shunt Fed, DC Grounded, Black finish

A1801BH-27	26-31MHz	
A1801BH-30	30-35MHz	
A1801BH-34	32-37MHz	
A1801BH-37	36-40MHz	
A1801BH-39	39-45MHz	
A1801BH-45	45-54MHz	
A1801BH-47	46-54MHz	

To order shock spring version add "S" suffix to the base part number. EXAMPLE: A1801BHS-27



Low Band Unity Gain, Series Fed, Brite finish

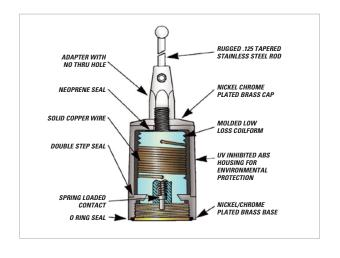
A1801A-27	27-31MHz	
A1801A-30	30-35MHz	
A1801A-34	34-40MHz	
A1801A-40	40-48MHz	
A1801A-47	47-54MHz	

To order shock spring version add "S" suffix to the base part number. EXAMPLE: A1801AS-27

Low Band Unity Gain, Series Fed, Black finish

A1801B-27	27-31MHz	
A1801B-30	30-35MHz	
A1801B-34	34-40MHz	
A1801B-40	40-48MHz	
A1801B-47	47-54MHz	

To order shock spring version add "S" suffix to the base part number. EXAMPLE: A1801BS-27





A Family Brand of Mobile Mark



VHF, UHF, 800MHz, BASE LOADS

VHF 3dBd Gain, 5/8 Wave, Brite finish

A1813A-32	132-174MHz	
A1813A-44	144-174MHz	
A1823A-00	200-250MHz	
A1823A-50	250-280MHz	
VHF 3dBd Gain, 5/8 Wave, Black finish		
A1813B-32	132-174MHz	

A1813B-44	144-174MHz
A1823B-00	200-250MHz
A1823B-50	250-280MHz

VHF 1/2 Wave, No Ground Plane, Brite finish

A1812A-44	144-174MHz
A1822A-00	200-225MHz

VHF 1/2 Wave, No Ground Plane, Black finish

A1812B-44	144-174MHz
A1822B-00	200-225MHz

UHF 3dBd Gain, 5/8 Wave, Brite finish

A1843A-06	406-430MHz
A1843A-30	430-450MHz
A1843A-50	450-470MHz
A1843A-70	470-490MHz
A1843A-90	490-512MHz

UHF 3dBd Gain, 5/8 Wave, Black finish

To order shock spring version add "S" suffix to the base part number. EXAMPLE: A1813AS-32

UHF 5dB Gain,5/8 Wave over 5/8 Wave, Brite finish

A1845A-06	406-430MHz
A1845A-30	430-450MHz
A1845A-50	450-470MHz
A1845A-70	470-490MHz
A1845A-90	490-512MHz

UHF 5dB Gain, 5/8 Wave over 5/8 Wave, Black finish

A1845B-06	406-430MHz	
A1845B-30	430-450MHz	
A1845B-50	450-470MHz	
A1845B-70	470-490MHz	
A1845B-90	490-512MHz	

UHF 1/2 Wave, No Ground Plane, Brite finish

A1842A-06	406-430MHz	
A1842A-30	430-450MHz	
A1842A-50	450-470MHz	
A1842A-70	470-490MHz	
A1842A-90	490-512MHz	

UHF 1/2 Wave, No Ground Plane, Black finish

A1842B-06	406-430MHz	
A1842B-30	430-450MHz	
A1842B-50	450-470MHz	
A1842B-70	470-490MHz	
A1842B-90	490-512MHz	
000/000MHz	Drito finish	

800/900MHz, Brite finish

A1885A-06	806-866MHz
A1885A-96	896-960MHz
A1885A-915	900-930MHz
	000 0002
A1885A-915	900-930MHz

800/900MHz, Black finish

A1885B-06	806-866MHz
A1885B-96	896-960MHz
A1885B-915	900-930MHz

A1855 not available with shock spring, use A1585.

QUARTER WAVE ANTENNAS 54MHz TO 970MHz

See ordering chart for frequency suffix.

Quarterwave, Brite finish

AIIIIA 108-970MHZ	Spring Loaded Contact
A1211AC 118-970MHz	3/4" M Type .062 Whip Brass Contact Must specify frequency
A1911A 136-970MHz	L Stud Mount .100 Whip
A2111A 108-970MHz	Integrated Magnet Mount 12ft LL-195 TNC or PL259
A1501A 54-132MHz	Shock Spring, 6MHz Bandwidth at 54MHz 20MHz Bandwidth at 100MHz
A1511A 132-970MHz	Shock Spring, 24MHz Bandwidth at VHF 100MHz Bandwidth at UHI
A1511AAC 118-138MHz	Shock Spring, Full Band Coverage 100MHz Bandwidth at UHF

Quarterwave, Black finish

A1111B 108-970MHz	3/4" M Type .100 Whip Spring Loaded Contact
A1211BC 118-970MHz	3/4" M Type .062 Whip Brass

Must specify frequency



A1911B 136-970MHz	L Stud Mount .100 Whip
A2111B 108-970MHz	Integrated Magnet Mount 12ft LL-195 TNC or PL259
A1501B 54-132MHz	Shock Spring, 6MHz Bandwidth at 54MHz 20MHz Bandwidth at 100MHz
A1511B 132-970MHz	Shock Spring, 24MHz Bandwidth at VHF 100MHz Bandwidth at UHF
A1511BAC 118-138MHz	Shock Spring, Full Band Coverage 100MHz Bandwidth at UHF

Ordering Chart for Specific Frequency Antennas

_		• •
-108: 108-125MHz	-152: 152-162MHz	-450: 450-470MHz
-125: 125-132MHz	-162: 162-174MHz	-470: 470-490MHz
-132: 132-138MHz	-220: 220-225MHz	-490 490-512MHz
-136: 136-144MHz	-406: 406-430MHz	-800: 800-896MHz
-144: 144-152MHz	-430: 430-450MHz	-896: 896-960MHz



3-3.5dBd MOBILE GAIN ANTENNAS 430MHz THROUGH 970MHz

UHF 3dB Gain, Wide Band, 380-512, No Tune

A15HD450WB 380-512MHz 3dBd Wide Band UHF 3dBd Gain, Closed Coil, Brite finish

A1145A-06	406-450MHz Spring Loaded Contact
A1145A-50	450-470MHz Spring Loaded Contact
A1145A-70	470-512MHz Spring Loaded Contact
A2145A-06	406-450MHz Integrated Magnet Mount
A2145A-50	450-470MHz Integrated Magnet Mount
A2145A-70	470-512MHz Integrated Magnet Mount

UHF 3.5dBd Gain, Closed Coil, Black finish

	•	•
A1145B-06	406-450MHz Spring Loaded	Contact
A1145B-50	450-470MHz Spring Loaded	Contact
A1145B-70	470-512MHz Spring Loaded	Contact
A2145B-06	406-450MHz In Magnet Mount	tegrated
A2145B-50	450-470MHz In Magnet Mount	tegrated
A2145B-70	470-512MHz Int Magnet Mount	egrated

US Office: Tel: 800.648.2800 or 847.671.6690

698/2700MHz 3dBd Wide Band, Brite finish

A15WB698B	698-2700MHz Wide Band Mobile
A21WB698B	698-2700MHz Integrated Magnet Mount

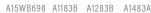
740/900MHz 3dB Gain, Brite finish

A1083B-96	896-940MHz Spring Loaded Contact
A1173B-74	740-800MHz Open Coil .100 Whip
A1173BS-74	740-870MHz Shock Spring
A1183B-06	806-866MHz 3/4" M Type
A1183B-24	824-896MHz Open Coil .100 Whip
A1183B-87	870-960MHz Spring Loaded Contact
A1283B-06	806-866MHz 3/4" M Type
A1283B-24	824-896MHz Open Coil
A1283B-87	870-960MHz Flexible .062 Whip
A1483B-06	806-866MHz 3/4" M Type
A1483B-24	824-896MHz Open Coil .100 Whip
A1483B-87	870-960MHz Spring Loaded Contact
A2183B-06	806-866MHz Integrated Magnet Mount
A2183B-24	824-896MHz Open Coil
A2183B-87	870-960MHz 12f Coax

- Must specify connector for all integrated magnet mounts on this page.
 Additional charge may apply.
- Model A1143 works from 430 through 490MHz with no cutting or tuning necessary.

A1145A A2145B A15HD450W







AS A2183B

A1083B



A Family Brand of Mobile Mark



3.5dBd MOBILE GAIN ANTENNAS 735MHz THROUGH 1GHz

740/900MHz 3.5dBd Gain, Brite finish

A1175A	740-800MHz
A1175AS	740-870MHz LD Shock Spring
A1185A-24	824-896MHz 3/4" M Type
A1185A-87	870-960MHz Closed Coil
A1185A-90	900-930MHz Spring Loaded Contact
A1575A-74	740-840MHz
A1575A-76	764-870MHz
A1585A-87	870-960MHz Closed Coil Shock Spring
A2185A-06	806-866MHz
A2185A-24	824-896MHz Integrated Magnet Mount
A2185A-87	870-960MHz 12ft LL-195 Coax
A2185A-90	900-930MHz TNC, UHF or N
740/0001111	0.515.1.0.1.51.1.0.1.1

740/900MHz 3.5dBd Gain, Black finish

A1175B	740-800MHz
A1175BS	740-870MHz LD Shock Spring
A1185B-24	824-896MHz 3/4" M Type
A1185B-87	870-960MHz Closed Coil
A1185B-90	900-930MHz Spring Loaded Contact
A1575B-74	740-840MHz
A1585B-76	764-870MHz
A1585B-87	870-960MHz Closed Coil Shock Spring
A2185B-06	806-866MHz
A2185B-24	824-896MHz Integrated Magnet Mount
A2185B-87	870-960MHz 12ft LL-195 Coax
A2185B-90	900-930MHz TNC, UHF or N

Mobile Gain Antennas, 2.4GHz

2.4GHz 5dBi Gain, Integrated Magnet Mount, Black finish

A212405B 2.4-2.5GHz 12ft Micro Loss Coax, TNC
2.4GHz Elevated Feed 5dBi Gain, Black finish
A10245B 2.4-2.5GHz Enclosed Elements 14" Long

800/900MHz 5dBd Gain, Brite finish

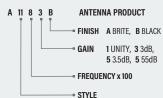
A11855A-24	824-896MHz 3/4" M Type
A11855A-96	870-960MHz Closed Coil
A11855A-90	900-930MHz Spring Loaded Contact
A21855A-24	824-896MHz Integrated Magnet Mount
A21855A-87	870-960MHz 12ft LL-195 Coax
A21855A-90	900-930MHz TNC, UHF or N

800/900MHz 5dBd Gain, Black finish

A11855B-24	824-896MHz 3/4" M Type
A11855B-96	870-960MHz Closed Coil
A11855B-90	900-930MHz Spring Loaded Contact
A21855B-24	824-896MHz Integrated Magnet Mount
A21855B-87	870-960MHz 12ft LL-195 Coax
A21855B-90	900-930MHz TNC, UHF or N



To Order Mobile Antennas:



- 10 ELEVATED FEED 11 CLASSIC WIDE BAND
- 14 M TYPE 15 BROADBAND SHOCKSPRING
- 12 OEM LOW COST 13 ECONOMY
- 19 STUD MOUNT
 21 MAGNET MOUNT

EXAMPLE: A1183A CAL-02

ADD: MOUNT, CABLE & CONNECTOR (SEE MOUNT PAGE)



A1132B

A2131A A11331A A55136TB





DBD3



Dual Band 6 meter / 2 meter Unity, Brite finish A18H31A 50-54 / 144-148MHz Base Loaded .125 whip Dual Band 6 meter / 2 meter Unity, Black finish A18H31B 50-54 / 144-148MHz Base Loaded .100 whip Dual Band VHF Unity, UHF 2.5dB, Brite finish

A1131A 140-170 / 440-470MHz Open Coil .100 Whip A1132A 140-170 / 440-470MHz Closed Coil .100 Whip A1531A 140-170 / 440-470MHz Closed Coil Shock Spring A2131A 140-170 / 440-470MHz Integrated Magnet Mount

Dual Band VHF Unity, UHF 2.5dB, Black finish

A1131B	140-170 / 440-470MHz Open Coil .100 whip
A1132B	140-170 / 440-470MHz Closed Coil .100 Whip
A1531B	140-170 / 440-470MHz Closed Coil Shock Spring
A2131B	140-170 / 440-470MHz Integrated Magnet Mount

Dual Band VHF 2.5dB, UHF 4.5dB, Brite finish

A1833A-40	140-150 / 440-450MHz
A1833A-50	150-160 / 450-460MHz Closed Coil .100 Whip
A1833A-60	160-170 / 460-470MHz Spring Loaded Contact

Dual Band VHF 2.5dB, UHF 4.5dB, Black finish

A1833B-40	140-150 / 440-450MHz
A1833B-50	150-160 / 450-460MHz Closed Coil .100 Whip
A1833B-60	160-170 / 460-470MHz Spring Loaded Contact



Tri Band 3dB Gain VHF, UHF, 800MHz, Black finish

A55136TB,TBS 136-174 / 380-490 / 698-870 MHz

Tri Band Unity Gain VHF, UHF, 800MHz, Brite finish

A11001A V	144 100 / 405 400 / 005 0701411-
A11331A-X	144-160 / 435-460 / 885-970MHz
A11331A-Y	150-165 / 450-470 / 806-940MHz
	100 100 / 100 110 / 000 0 1011112
A11331A-Z	150-174 / 450-475 / 825-896MHz

Tri Band Unity Gain VHF, UHF, 800MHz Black finish

A11331B-X	144-160 / 435-460 / 885-970MHz
A11331B-Y	150-165 / 450-470 / 806-940MHz
A11331B-Z	150-174 / 450-475 / 825-896MHz

Wide Tri Band 140-170, 450-490, 730-800MHz, Black finish

	No Tuning, Works Across all bands noted above

2dB Gain Cell / PCS, 800 / 1900 4" Tall, Black finish

A158192B	698-960 / 1850-2200MHz
Dual Band	3dB Gain Cell / PCS, ABS,
4 3/4" Dia. I	Radome

A25382B.W 806-940 / 1850-1970MHz

Dual Band 2dB Gain 900 / 2400MHz, 3" Tall, Black finish

|--|

Dual Band Multi-Use 1" Diameter x 4" ABS, Black finish

A46DB630B,W	698-980 / 1800-2200MHz
A11382B	806-940 / 1710-1970MHz
A113249B	880-1200 / 2300-2600MHz
A1132408B	806-940 / 1850-2250MHz
A1132412B	1100-1500 / 2400-2800MHz
A1132414B	1200-1600 / 2400-2800MHz

VHF/UHF DIPLEXER

Dual Band VHF / UHF Diplexer

140-174 / 440-512MHz

VHF/UHF/800 TRIPLEXER

Dual Band VHF / UHF Triplexer

144-174, 406-512, 745-870MHz



A Family Brand of Mobile Mark



 \Box

LOW PROFILE ANTENNAS

VHF Low Profile 3" Dia. 3 1/4" High, Mobile NMO

A1611B,W	Must provide center frequency between 150-174MHz
A1621B,W-220	220-222MHz
A1621B,W-222	222-224MHz
A1621B,W-224	224-226MHz

VHF Low Profile 3" Dia. 3 1/4" High, Tamperproof Ground Plane not included

A1611BN,WN	Must provide center frequency between 150-174MHz
A1621BN,WN-220	220-222MHz
A1621BN,WN-222	222-224MHz
A1621BN,WN-224	224-226MHz

46 Style Low Profile 1" Dia, Mobile NMO

10 Oty10 LOW 1	TOTAL PLANTING NAME
A4641B,W-406	406-420MHz 2.7"
A4641B,W-420	420-435MHz 2.7"
A4641B,W-440	440-450MHz 2.7"
A4641B,W-450	450-465MHz 2.7"
A4641B,W-465	465-480MHz 2.7"
A4641B,W-480	480-495MHz 2.7"
A4641B,W-490	490-512MHz 2.7"
A4671B,W-750	746-796MHz 2.7"
A4681B,W-806	806-896MHz 2.7"
A4681B,W-896	896-960MHz 2.7"
A4681B,W-915	900-930MHz 2.7"
A46192B,W	1.85-1.99GHz 2.7"
A46245B,W	2.4-2.5GHz 2"
A46450WBB	Low Profile Wide Band 440 512MHz, Black
A46450WBBN	Low Profile Wide Band 440
	512MHz, Black (Tamperproof)

Radome 4.25" Dia. x 1.5" NMO

A2543B,W	See ordering chart for frequency
A56450B,W	See ordering chart for frequency
A25764B,W	764-869MHz
A2582B,W	806-940MHz

Dual Band Mobile

A46DB630B,W	698-980/1800-2200MHz	
A158192B,W	750-960/1850-2200MHz	
A1132408B,W	806-940/1850-2250MHz	
A11382B,W	806-940/1710-1970MHz	
A25382B,W	806-940/1850-1990MHz	
A113249B,W	880-1200/2300-2600MHz	
A159242B,W	900-930/2400-2500MHz	
A1132412B,W	1100-1500/2400-2500MHz	
A1132414B,W	1200-1600/2400-2800MHz	
A46DB2458B,W	/ 1.5-2.7/4.5-6.0GHz	

Unity Gain Mobile Bullet

-		
A15698B	698-960MHz	
Wide Band	Mobile Unity Gain	
A1510B470	470-698MHz	
Dual Dand Tomporproof		

Dual Band Tamperproof Ground Plane not included

A46DB630BN,WN 698-980MHz/1.8-2.2GHz 806-940MHz/1.85-1.99GHz A25382BN,WN A46DB818BN,WN 806-960MHz/1.85-1.99GHz A46DB2458BN,WN 1.5-2.7/4.5-6.0GHz

Radome 4.25" Dia. x 1.5" Tamperproof **Ground Plane not included**

A2543BN,WN See ordering chart for frequency 806-940MHz A2582BN, WN



COMTELCO

A1611WN

No power limiting PC Boards!





A1611W



A4681B,W

All 46 Style Low Profiles available in Tamperproof version.

All 46 Style Low Profiles now available in 380-400MHz.



A46245B,W

A1510B470



A4681B,W







A159242B A113249B









Ordering Chart for A56450 Antennas

•	
-450: 450-460MHz	-480: 480-490MHz
-460: 460-470MHz	-490: 490-500MHz
-470: 470-480MHz	-500: 500-512MHz

Ordering Chart for A2543, B2543 Antennas

3	
-450: 450-470MHz	-490: 490-512MHz
-470: 470-490MHz	

BROAD BAND WIRELESS

Tamperproof antenna part numbers starting with a B include a ground plane. This allows for installation into ceiling tiles or other applications that do not provide sufficient ground planes.

Ceiling Mount Antennas

-	
B1611WN	Tamperproof N Type 13" GP Must provide center frequency between 150-174MHz
B4641WN-406	Tamperproof N Type 406-410MHz with 13" GP
B4641WN-410	Tamperproof N Type 410-415MHz with 13" GP
B4641WN-415	Tamperproof N Type 415-420MHz with 13" GP
B4641WN-420	Tamperproof N Type 420-425MHz with 13" GP
B4641WN-425	Tamperproof N Type 425-430MHz with 13" GP
B4641WN-430	Tamperproof N Type 430-450MHz with 13" GP
B4641WN-450	Tamperproof N Type 450-470MHz with 13" GP
B4641WN-470	Tamperproof N Type 470-490MHz with 13" GP
B46DB2458WN	Tamperproof N Type 1.5-2.7/4.5-6.0GHz with
B46DB630WN	Tamperproof N Type 698-980MHz/1.8-2.2GHz with 3" GP
B46DB818WN	Tamperproof N Type 806-960/1850-1990MHz 8" with GP
All the above anten	nas are white, for black versions replace the W with a B.
B2543WN,BN	Ceiling Mount - See ordering chart for frequency pg. 16
B25382WN,BN	Ceiling Mount 806-940/1850-1970MHz





COUPLERS, STACKERS & SPECIALTY ANTENNAS

BSMN

B46915B

Couplers / Stackers, Misc

CC150-2	150-250MHz	2 port
CC220-2	200-550MHz	2 port
RC220-2	200-400MHz	2 port
TC220-3	200-400MHz	3 port
CC450-2	400-512MHz	2 port
CC450-3	400-512MHz	3 port
CC850-2	800-970MHz	2 port
QC850	800-970MHz	4 port

Surge & Lightning Arrestor Products

All standard connectors are "N" Female to "N" Female.

CAG-50 NFNF 50MHz-700MHz Gas Tube, DC Blocked CPG-ONINF DC-3GHz Gas Tube, DC Pass, Bulkhead CSF-2000NFNF 2GHz-3GHz Filter, DC Blocked GT350 350 Volt Gas Tube Replacement

CB Antenna

CB1800 Hi Perfomance CB with Weather Option

US Office: Tel: 800.648.2800 or 847.671.6690

Aircraft Mobile, Extended Coverage

A1511AAC 118MHz-138MHz White Whip A1511BAC 118MHz-138MHz Black Whip







QC850

Truck Mirror Mount Antennas

Pipe Mount Low Profile

Mirror Mount NMO "N" Connector

The QC850 works

great for connecting multiple cell phones to one antenna.

WNM 900-930MHz

1" 14 THD Low Pro "N"







UK Office: Tel: (+44) 1543 459 555

A Family Brand of Mobile Mark

MOUNT SYSTEMS FOR STANDARD AND VERY LOW LOSS REQUIREMENTS

Selection of proper cable kits and mount types has become more important as we have moved up the frequency band. Very high losses and noise in a cable kit will greatly affect the performance of all systems. This is more of a problem above the UHF band.

A LL-195 cable exhibits a loss of 11 dBd per 100 feet at 900MHz. This means that the loss in a standard 17 foot cable is 1.82 dBd. At higher frequencies the losses are even greater.

Another source of loss is in the mount itself. The NMO type mount was developed for mobile radio installation when most services operated in the 30-50MHz range. Loss was not much of a factor at those frequencies. Today many of our systems operate well into the GHz range where loss is a big deal.

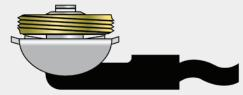
Advances have been made such as using all brass mounts to avoid corrosion but this has its drawbacks because brass is soft. If not handled carefully, a brass mount can bend or even break during installation. Its softness also affects its ability to pierce other metals during installation causing a less than perfect ground connection.

A final consideration with regard to NMO type mounts in general is the tendency for cross threading when installing an antenna because of the flats in the standard mount.

In an attempt to counteract many of these problems we patented an all brass mount with no flats, and a stainless steel piercing saddle to provide a good electrical and mechanical connection.

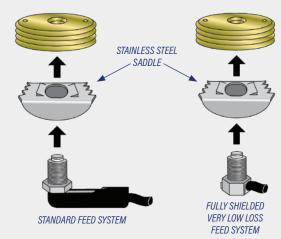
We developed a new technique for shielding the feed point of this mount to provide a better constant impedance low loss assembly.

We will continue to support our legacy standard mounts, including the high distributive capacity (big button) versions while being inspired design the next GEN products for even tougher applications.



C NMO TYPE MOUNT KIT







All Brass 3/8"-3/4" Hole

MB TYPE All Brass 3/4" Hole

Standard Hi Dist Cap

MHB TYPE All Brass Hi Dist Cap

PERMANENT BODY MOUNTS

Permanent Body Mounts No Cable or Connector

C	All Brass	3/4-3/8" Mount Only
M	Standard	3/4" Mount Only
MB	All Brass	3/4" Mount Only
MH	Standard	3/4" Mount Only (Large Contact)
MHB	All Brass	3/4" Mount Only (Large Contact)

The above mounts are supplied complete with plastic insulator for LL-195 cable.

The H mounts have a large contact for use in applications that require increased distributed capacity.

- All brass mounts provide better corrosion resistance than standard steel mounts.
- All mount assemblies are 100% tested.
- Standard mount assemblies are supplied with loose connector.
- Mount assemblies can be supplied with connector installed upon request.
- Non-standard cable lengths are available upon request.

Mounts with 17' of GR58A/U Stranded Center or LL-195U Stranded Center Cable

CAL	C Mount No Connector
MAL	M Mount No Connector
MBAL	MB Mount No Connector

Mounts with 17' of LL-195 Cable

CZL	C Mount No Connector
MZL	M Mount No Connector
MBZL	MB Mount No Connector
CZL-01	C Mount Crimp TNC
MZL-01	M Mount Crimp TNC
MBZL-01	MBXL-01 MB Mount Crimp TNC
CZL-02	C Mount Crimp BNC
MZL-02	M Mount Crimp BNC
MBZL-02	MB Mount Crimp BNC
CZL-03	C Mount PL259
MZL-03	M Mount PL259
MBZL-03	MB Mount PL259
CZL-04	C Mount Crimp Mini UHF
MZL-04	M Mount Crimp Mini UHF
MBZL-04	MB Mount Crimp Mini UHF
CZL-05	C Mount Solder N
MZL-05	M Mount Solder N
MBZL-05	MB Mount Solder N
CZL-06	C Mount Crimp PL259
MZL-06	M Mount Crimp PL259
MBZL-06	MB Mount Crimp PL259
CZL-07	C Mount Crimp N
MZL-07	Mount Crimp N
MBZL-07	MB Mount Crimp N

A RG58A/U S 12ft01 TNC X RG8X L 17ft03 PL259 Z Z LL-195 -04 Mini UHF T Teflon* -05 Type N -06 PL259 Crimp	CABLE TYPE	LENGTH	CONNECTOR TYPE
-or type werning	X RG8X Z Z LL-195		-03 PL259 -04 Mini UHF -05 Type N

Mounts with 14' of Teflon® Plenum Rated Cable

CTM	C Mount No Connector
MTM	M Mount No Connector
MBTM	MB Mount No Connector
CTM-01	C Mount Crimp TNC
MTM-01	M Mount Crimp TNC
MBTM-01	MB Mount Crimp TNC
CTM-02	C Mount Crimp BNC
MTM-02	M Mount Crimp BNC
MBTM-02	MB Mount Crimp BNC
CTM-03	C Mount PL259
MTM-03	M Mount PL259
MBTM-03	MB Mount PL259
CTM-04	C Mount Crimp Mini UHF
MTM-04	M Mount Crimp Mini UHF
MBTM-04	MB Mount Crimp Mini UHF
CTM-05	C Mount Solder N
MTM-05	M Mount Solder N
MBTM-05	MB Mount Solder N

Shielded CEZM Mount with 14' of LL-195 Cable

CEZM-01	CE Mount TNC	
CEZM-02	CE Mount BNC	
CEZM-05	CE Mount N	
CEZM-10	CE Mount SMA	
CF7I	Mount with 17" of LL-195	

Gold contacts available on standard mount for no additional charge.

Add G prefix to part number.

Example: G CAL L-Stud Mount cable assemblies are available at same price as other mounts.





0

UK Office: Tel: (+44) 1543 459 555

A Family Brand of Mobile Mark



MAGNET AND TRUNK MOUNTS

Magnet mounts use heavy-duty magnets bases. Magnet mounts and trunk mounts feature UV inhibited ABS plastic covers and a protective mylar pad.

NMO Magnet Mounts with 12ft of LL-195 Cable

MGZS	Magnet Mount No Connector
MGZS-01	Magnet Mount with TNC
MGZS-02	Magnet Mount with BNC
MGZS-03	Magnet Mount with PL259
MGZS-04	Magnet Mount with Mini-UHF
MGZS-06	Magnet Mount with Crimp UHF
MGZS-05	Magnet Mount with Type N
MGZS-07	Magnet Mount with Crimp N
MGZS-10	Magnet Mount with Crimp SMA

Magnet Stud Mounts with 12ft of LL-195 Cable

MGLAS L Magnet Mount with No Connector

NMO Mini-Magnet Mounts with 12ft of LL-195 Cable

MMGAS Mini-Magnet Mount No Connector

Mini-Magnet Adapter Mounts with 12ft of LL-95 Cable

MMGSMA-01 Mini Mag SMA with Coax & TNC
MMGTNC-07 Mini-Mag TNC with Coax & "N"
MMGSMA-07 Mini-Mag SMA with Coax & "N"

Trunk Mounts with 17ft of LL-195 Cable

TKAL Trunk Mount No Connector

Trunk Mounts with 17ft of LL-195 Cable

TKZL	Trunk Mount No Connector
TKZL-01	Trunk Mount with TNC
TKZL-02	Trunk Mount with BNC
TKZL-03	Trunk Mount with PL259
TKZL-04	Trunk Mount with Mini-UHF
TKZL-06	Trunk Mount with Crimp UHF
TKZL-05	Trunk Mount with Type N
TKZL-07	Trunk Mount with Crimp N

MGAS





MGLAS

TKI 7I

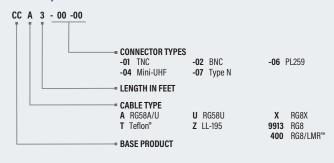


- Very low loss version of MMGN for use at frequencies above 900MHz.
- These are custom built to specification. Call for info and pricing.
- Ask about MMGLL.

Ordering Guide for Custom Cable Assemblies

We stock many standard coaxial connectors and various types of cable. We can build to order custom assemblies at very competitive prices using our automated cable assembly equipment.

When ordering cable assemblies please follow the simple table below to create a part number for your selection.



To Order Magnet or Trunk Mounts

 MG
 M Type Mount
 TK
 M Type Mount

 MGL
 L Type Mag Mount
 TKL
 L Type Mount

 MMG
 Mini Mag Mount

MMGTNC Mini Mag TNC Type Mount Add: Cable Type, Length and Connector

EXAMPLES:

MGAS-01 = M Type Magnet Mount with 12 ft. RG58A/U and TNC
TKLZL-02 = L Type Trunk Mount with 17 ft. Micro Loss 900 and BNC

Custom cable assemblies are available upon request.

SPECIALTY MOUNTS & BRACKETS

Mobile to Base Adapters

BSMOLC-VHF VHF Adapter N Type
BSMOLC-UHF UHF Adapter N Type
BSMOLC-800 800/900 Adapter N Type
BSMO Heavy Duty Adapter

Note: Specify VHF/UHF and Connector Type N or S0239

Adapter Brackets

UNIBKT	Universal Bracket .625 Hole
BKT1	Mast Mount for CC Series Power Divider
BKT2	Mast Mount for 66 Series Yagi and EDX
2Y66HDBKT	Mast Mount for 2Y66HD Yagi & CC Series Power Divider
TMBM	Stainless Trunk 3/4" Hole, Brite
TMBMB	Stainless Trunk 3/4" Hole, Black
TMBC	Stainless Trunk 3/8" Hole, Brite
TMBCB	Stainless Trunk 3/8" Hole, Black
MMM	Mirror Mount Bracket 3/8 Hole, Black
MMNMO	Mirror Mount with NMO 17' LL-195 Coax
MMCM	Commercial Mirror Mount 12' LL-195 Coax
	Must specify Connector Type
BSMN	Mirror Mount, NMO "N" Connector
BSMONN	BSMO with "N" to "N" Female, Zinc U Bolts
SSU	Stainless Steel U Bolts #7 ea.

Thick Body Mounts

TBML	Thick Body Mount 17ft LL-195 N.C. Up to 1/4" Thick Plate, 3/8 or 3/4 Hole
VTBML	Very Thick Body Mount 17ft LL-195 N.C. Up to 1/2" Thick Plate, 3/8 or 3/4 Hole
UTBN	Universal Thick Body Mount "N" Termination
UTBM	Mount terminates as MINI-UHF
TAUHF	Thick Adapter UHF
TAN	Thick Adapter N

UTCM Mount Only

UTCM-GP Ceiling Mount Mini UHF with GP





















TAUHF, TAN



A Family Brand of Mobile Mark



ΑC

S

BE

ACCESSORIES

Accessories for Mobile Antennas

11B	Classic Base Only
11BSC	Classic Base, Contact & Adapter
11BBSC	Black Classic Base, Contact & Adapter
15BSC	Shock Spring Base, Contact & Adapter
15BBSC	Black Shock Spring, Contact & Adapter
11SS	Classic Shock Spring
11SSB	Black Shock Spring
BLCSS	Shock Spring
BBLCSS	Black Shock Spring
15B 15	Series Base Only
BLC-XX	Loading Coil
BBLC-XX	Black Loading Coil
BLCA-XX	Loading Coil & Adapter
BBLCA-XX	Black Loading Coil & Adapter

















14CLN, 14BLN, 14CRC

11SC, 11WSC, MBMR, CBMR, CSSS

Add Frequency Suffix for Above Coils

90MHz
12MHz











14MGS, 18MOR, 11MEGS, MOR

11CAB Classic Adapter Bushing

11BAB Black Classic Adapter Bushing

18CAB Chrome Base Load Adapter

18BAB Black Base Load Adapter

11SC Spring Loaded Contact

11WSC Wide Spring Loaded Contact

MBMR M Style Mounting Ring

CBMR C Style Mounting Ring CSSS C Style Stainless Steel Saddle

14BLN Black Locking Nut

14CLN Chrome Locking Nut

14CRC Chrome Rain Cap

14BPRC Black Plastic Rain Cap

14MGS 14 Series Internal Gasket Seal (6)

11MEGS 11 Series External Gasket Seal (6)

18MOR 18 Series O Ring Seal (6)

MOR Mount Kit O Ring (6)

13" GP58 Ground Plane 5/8" hole

13" GP38 Ground Plane 3/8" hole 4" GP58 Ground Plane 5/8" hole

4" GP38 Ground Plane 3/8" hole

8" GP58 Ground Plane 5/8" hole

8" GP38 Ground Plane 3/8" hole

Battery Tap

A1001A Battery Tap (5 individually Packed) A1001B Battery Tap (25 bulk packed)


Replacement Whip Assemblies

5dB 5dB

WPDB Dual Band Whip .100 WPDBB Dual Band Whip .100, Black WPDB33 Dual Band Whip Assembly, 4dBd WPDB33B Dual Band Whip Assembly, 4dBd, Black WPQ 20" Stainless Whip .100 WPQB 20" Stainless Whip .100, Black WPBL125 52" Stainless Taper Whip .125 WPBL100 52" Stainless Taper Whip .100 WPBL100B 52" Stainless Taper Whip .100, Black WPEF Elevated Feed Whip Assembly WP85A-X 3.5dBd Whip Assembly 800MHz WP85B-X 3.5dBd Whip Assembly 800MHz, Black WP855A-X 5dBd Whip Assembly 800MHz WP855B-X 5dBd Whip Assembly 800MHz, Black WP45A-X 3.5dBd Whip Assembly 450MHz WP45B-X 3.5dBd Whip Assembly 450MHz, Black WPBL45AX 5dBd Base Load Whip 450MHz WPBL45BX 5dBd Base Load Whip 450MHz, Black



GP



REPLACEMENT WHIPS

ORDERING INFORMATION FOR MOBILE MARK, INC AND COMTELCO BRANDED PRODUCTS (USA)



ORDERING PROCEDURES

Mobile Mark Inc., Comtelco branded products can be ordered by phone, or e-mail. Orders can be submitted directly to Mobile Mark Inc., a Representative, or through a distributor. Mobile Mark sells products to VAR/resellers, distributors, OEM Manufacturers, certain government entities, and research organizations. If you are interested in a product for your own private use, please contact us for the nearest reseller in your area.

TERMS OF PAYMENT

Open account terms of Net 30 are offered, after appropriate credit approval. Minimum Information required is one signed bank reference form and three (3) trade references.

For convenient ordering, Mobile Mark Inc. also accepts VISA, Mastercard, Discover card and American Express. other forms of payment include wire transfer (EFT).

SHIPPING TERMS

Mobile Mark Inc. products are shipped Ex-Works (EXW), Itasca, IL. This means that prices quoted or shown in our literature do NOT include shipping. Our standard shipper is UPS. Some products must ship ground freight, due to size limitations. Shipping charges are added to your invoice. UPS shipments are available in Red (Overnight), Blue (2 day), Orange (3 day) and ground. Shipping charges are assessed once an order is completed and can be weighed.

Although we do not guarantee shipping charges in advance, we can usually provide you an estimate beforehand for planning purposes.

If you wish to use Fedex or DHL, you may provide us your account number for shipping. For shipments outside of USA required shipping carrier and method.

RETURNING PRODUCT

Returns are accepted for defects or mistakes on our part in processing your order. Our products are generally warranted for 3 years (see warranty on website). If you need to return Mobile Mark product under warranty, you must first contact us to receive a return authorization number and approval. For warranty items, product will be repaired or replaced. When you return damaged product, the RMA number must be clearly visible on the shipping label.

CHANGES IN PRODUCT/PRICING/SHIPMENT

Mobile Mark, Inc. reserves the right to make product specification changes or pricing changes at any time, without notice. When you order an item, Mobile Mark will give you an approximate shipment date. If an item needs to be back ordered, we will notify you, and ask for permission to ship any partial/available products.

*NOTE: Specifications Subject To Change Without Notice

Distribu	utor name and contact info:	
Notes:		

ORDERING INFORMATION FOR MOBILE MARK, LTD. AND COMTELCO BRANDED PRODUCTS (EUROPE)



ORDERING PROCEDURES

Mobile Mark Inc., Comtelco branded products can be ordered by phone, e-mail. Orders can also be submitted to any Mobile Mark (Europe) Authorized Distributor.

Mobile Mark, LTD. (Europe) sells to Resellers, VARs, Distributors, OEM Manufacturers, certain government entities, and research organizations. If you are interested in a product for your own private use, please contact us for the nearest reseller in your area.

Many Mobile Mark products can be purchased through Distributors. Some Distributors stock certain models for immediate shipment. Mobile Mark builds products to order. The majority of our products have a 2 week or more lead time, and a few items are 1 week. These lead times do not include shipping.

TERMS OF PAYMENT

Open account terms of Net 30 are offered, after appropriate credit approval.

For purchases by credit card, Mobile Mark Inc., LTD. (Europe) accepts VISA and MasterCard. Other forms of credit include BACS, Cash in Advance and wire transfer.

SHIPPING TERMS

Mobile Mark products are shipped Ex-Works (EXW) UK, Incoterms 2010. This means that prices quoted or shown in our literature do not include shipping. Shipping charges are prepaid and are added to the invoice or COD charge.

We use a variety of shipping companies including FedEx, UPS, DHL and local freight forwarding companies.

If you have a specific shipper you wish to use, please let us know. Many of our customers specify their own courier and consolidate shipments. If you need further assistance finding a freight forwarder, we can put you in touch with one.

RETURNING PRODUCT

Returns are accepted for defects or mistakes on our part in processing your order. Our products are generally warranted for 2 years (see warranty on website). If you need to return Mobile

Mark product under warranty, you must receive a return authorization number and approval from Mobile Mark. To do so, simply call us or email us. For warranty items, product will be repaired or replaced. When you return damaged product, the RMA number must be clearly visible on the shipping label.

CHANGES IN PRODUCT/PRICING/SHIPMENT

Mobile Mark, LTD. (Europe) reserves the right to make product specification changes or pricing changes at any time, without notice. When you order an item, Mobile Mark will normally give you an approximate shipment date. If an item needs to be back ordered, we will typically notify you and ask for permission to ship the available products as a partial order.

*NOTE: Specifications Subject To Change Without Notice

Distribu	utor name and contact info:	
Notes:		











Mobile Mark, Inc. 1140 W. Thorndale Ave. Itasca, IL 60143, USA

- Global Headquarters
- Engineering Design Center
- Environmental Testing Facilities
- Expanded Manufacturing Space

Toll free: 1-800-648-2800 (US & Canada)

Phone: 1-847-671-6690 **Fax:** 1-847-250-5120

Email: info@mobilemark.com



Mobile Mark Europe, Ltd. 8 Miras Business Park Hednesford, Staffordshire, WS12 2FS, UK

- European Production Facility
- Expanded Manufacturing Space
- ISO-9001 Certified

Phone: +44 1543 459555 **Fax:** +44 1543 459545

Email: enquiries@mobilemarkeurope.co.uk

